

West St Leonards Primary Academy



Reading Parent Questionnaire 23/03/2015

Created on 23/03/2015

Printed by Dominic O'Regan

Introduction

Perspective surveys are an opportunity to find out how a group of people perceive things that relate to your school or centre.

The following pages contain the results of your survey. Use this report to help you understand peoples perceptions and develop your school or centre to cater for or improve these perceptions.

The Survey

The survey was active between 18/03/2015 – 23/03/2015 and was answered anonymously.

The survey asks a series of questions which the person must rate. The ratings are as follows:

- 1. Strongly Agree
- 2. Agree
- 3. Disagree
- 4. Strongly Disagree
- 5. Don't Know

The Report

This report is broken down into several sections:

- Survey Response

This is an overview of how people responded to your survey.

Feedback Summary

This section gives an overall look at the survey answers.

- Detailed Feedback

This section details answers given to each question.

Important note regarding this report:

Reports from surveys contain all the collated feedback from all respondents excepting the following:

Where a survey response contains offensive language, or information that breaches confidentiality/privacy, or information that endangers others, or information that might identify specific children, and where this is detected by automated processes in the software or by quality review, then these responses will be omitted from the survey report.

Survey Responses

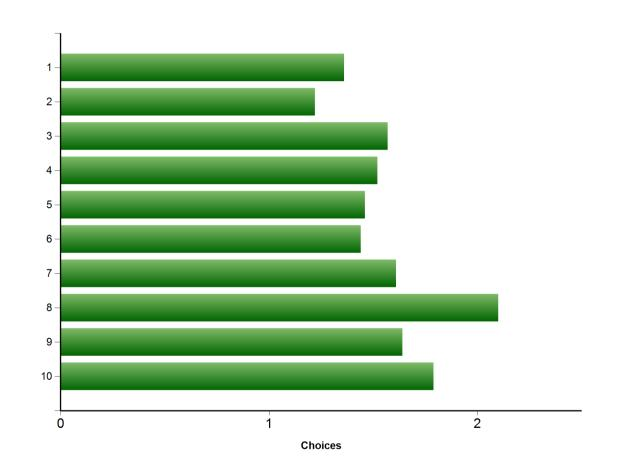
This table gives an overview of the amount of responses you have received.

Distributed To	Completed Questionnaire
220	206

Feedback Summary

Here is a graph representing the average user response for each question

Question		Average				
	1	2	3	4	5	
1	141	62	4	2	0	1.36
2	166	41	2	0	0	1.22
3	115	79	8	3	4	1.57
4	128	60	15	5	1	1.52
5	132	63	10	3	1	1.46
6	139	51	15	4	0	1.44
7	110	78	15	5	1	1.61
8	72	72	45	12	8	2.1
9	101	88	16	3	1	1.64
10	89	88	23	5	4	1.79

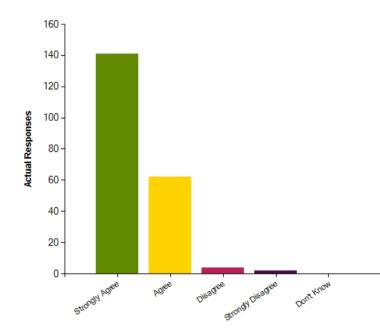


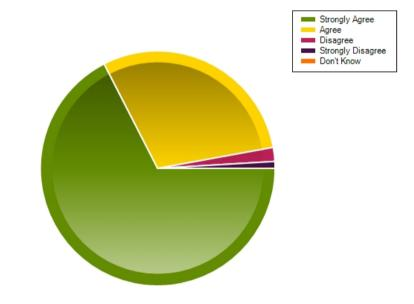
Questions

Question : My child enjoys reading

	Strongly Agree	Agree	Disagree	Strongly Disagree	Don't Know
No. Of Responses	141	62	4	2	0
Response Percentage	67.46	29.67	1.91	0.96	0

Average Response	1.36	
Most Popular Response	Strongly Agree	

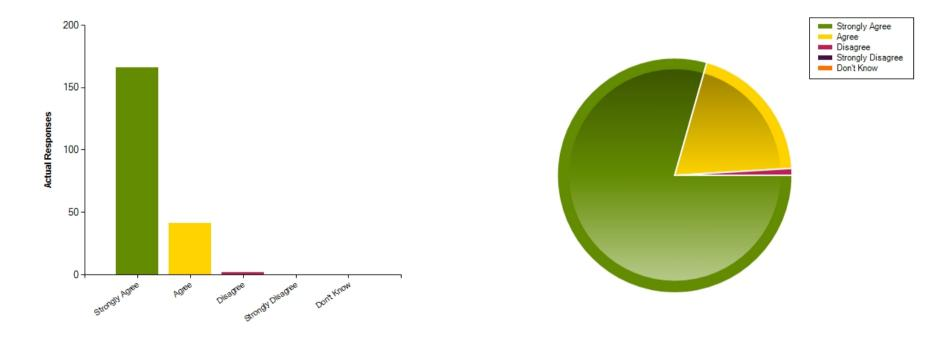




Question : My child reads at home

	Strongly Agree	Agree	Disagree	Strongly Disagree	Don't Know
No. Of Responses	166	41	2	0	0
Response Percentage	79.43	19.62	0.96	0	0

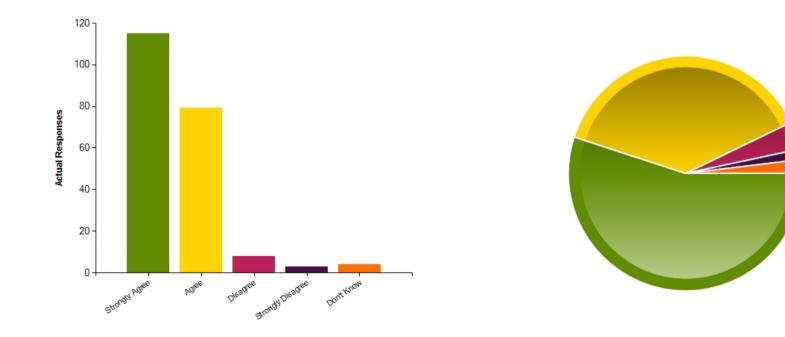
Average Response	1.22	
Most Popular Response	Strongly Agree	



Question : The School has an impact on the amount that my child reads at home

	Strongly Agree	Agree	Disagree	Strongly Disagree	Don't Know
No. Of Responses	115	79	8	3	4
Response Percentage	55.02	37.8	3.83	1.44	1.91

Average Response	1.57	
Most Popular Response	Strongly Agree	

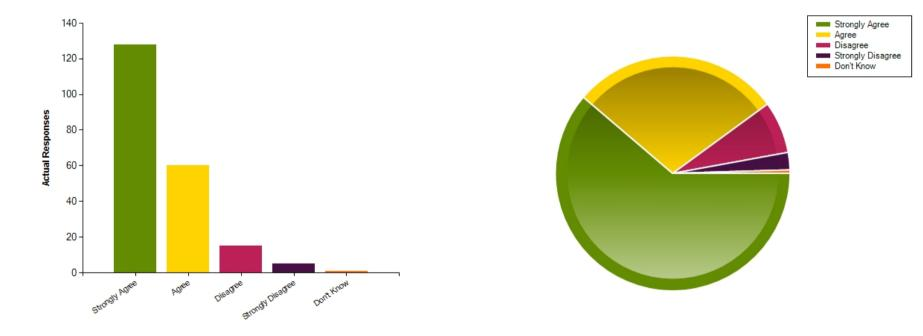




Question : My child reads to him/herself at home

	Strongly Agree	Agree	Disagree	Strongly Disagree	Don't Know
No. Of Responses	128	60	15	5	1
Response Percentage	61.24	28.71	7.18	2.39	0.48

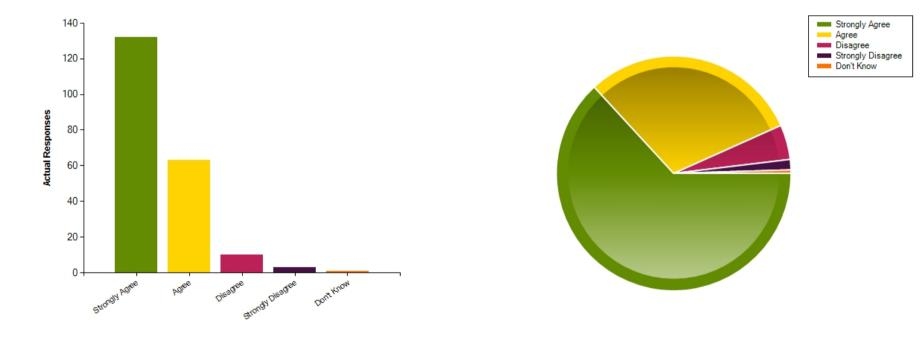
Average Response	1.52	
Most Popular Response	Strongly Agree	



Question : My child reads to someone else at home

	Strongly Agree	Agree	Disagree	Strongly Disagree	Don't Know
No. Of Responses	132	63	10	3	1
Response Percentage	63.16	30.14	4.78	1.44	0.48

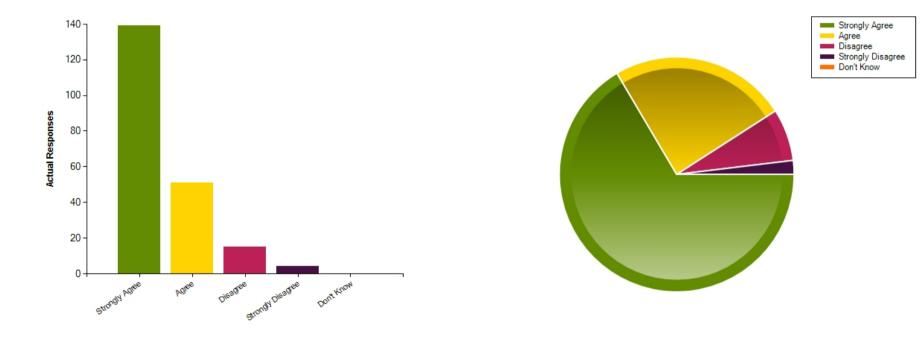
Average Response	1.46	
Most Popular Response	Strongly Agree	



Question : My child brings a reading book/s home from school regularly

	Strongly Agree	Agree	Disagree	Strongly Disagree	Don't Know
No. Of Responses	139	51	15	4	0
Response Percentage	66.51	24.4	7.18	1.91	0

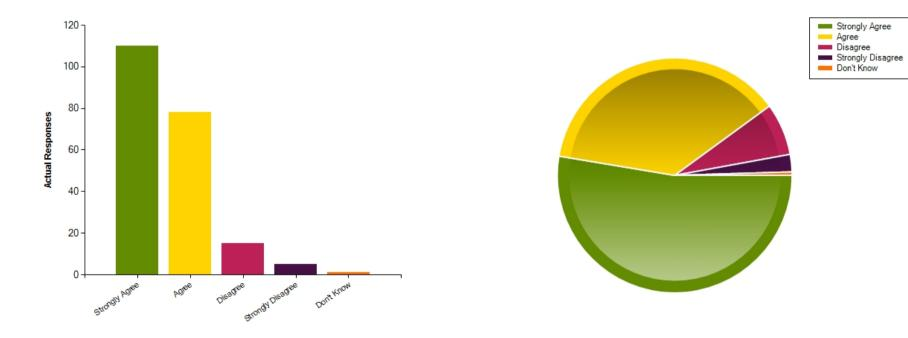
Average Response	1.44	
Most Popular Response	Strongly Agree	



Question : My child reads their school reading book because they want to

	Strongly Agree	Agree	Disagree	Strongly Disagree	Don't Know
No. Of Responses	110	78	15	5	1
Response Percentage	52.63	37.32	7.18	2.39	0.48

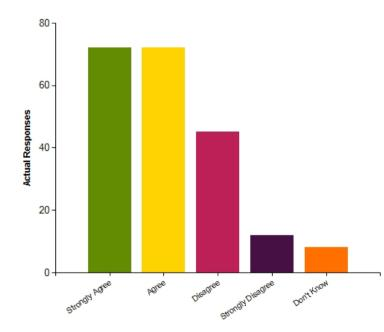
Average Response	1.61	
Most Popular Response	Strongly Agree	

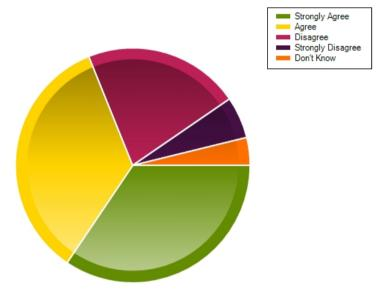


Question : I know which reading books are available to my child in school

	Strongly Agree	Agree	Disagree	Strongly Disagree	Don't Know
No. Of Responses	72	72	45	12	8
Response Percentage	34.45	34.45	21.53	5.74	3.83

Average Response	2.1	
Most Popular Response	Agree	

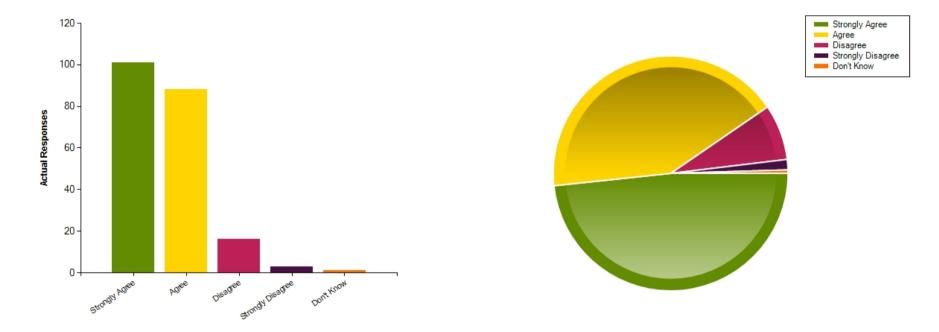




Question : I am kept informed of my child's reading progress at school

	Strongly Agree	Agree	Disagree	Strongly Disagree	Don't Know
No. Of Responses	101	88	16	3	1
Response Percentage	48.33	42.11	7.66	1.44	0.48

Average Response	1.64	
Most Popular Response	Strongly Agree	



Question : I am aware of the types of reading matter which a child should cover at different ages

	Strongly Agree	Agree	Disagree	Strongly Disagree	Don't Know
No. Of Responses	89	88	23	5	4
Response Percentage	42.58	42.11	11	2.39	1.91

Average Response	1.79	
Most Popular Response	Strongly Agree	

