

# **West St Leonards Primary Academy**



Reading Parent Questionnaire 28/03/2018

Created on 28/03/2018

Printed by Dominic O'Regan

## Introduction

Perspective surveys are an opportunity to find out how a group of people perceive things that relate to your school or centre.

The following pages contain the results of your survey. Use this report to help you understand peoples perceptions and develop your school or centre to cater for or improve these perceptions.

### The Survey

The survey was active between 19/03/2018 – 28/03/2018 and was answered anonymously.

The survey asks a series of questions which the person must rate. The ratings are as follows:

- 1. Strongly Agree
- 2. Agree
- 3. Disagree
- 4. Strongly Disagree
- 5. Don't Know

### The Report

This report is broken down into several sections:

#### - Survey Response

This is an overview of how people responded to your survey.

### Feedback Summary

This section gives an overall look at the survey answers.

#### Detailed Feedback

This section details answers given to each question.

### Important note regarding this report:

Reports from surveys contain all the collated feedback from all respondents excepting the following:

Where a survey response contains offensive language, or information that breaches confidentiality/privacy, or information that endangers others, or information that might identify specific children, and where this is detected by automated processes in the software or by quality review, then these responses will be omitted from the survey report.

# Survey Responses

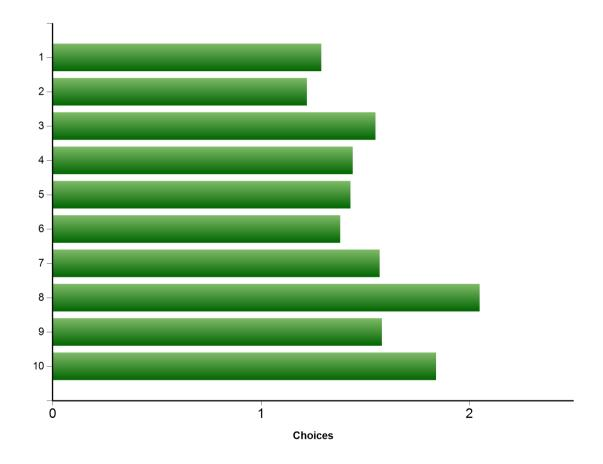
This table gives an overview of the amount of responses you have received.

| Distributed To | Completed Questionnaire |
|----------------|-------------------------|
| 118            | 101                     |

## Feedback Summary

Here is a graph representing the average user response for each question

| Question |    | Average |    |   |   |      |
|----------|----|---------|----|---|---|------|
|          | 1  | 2       | 3  | 4 | 5 |      |
| 1        | 75 | 25      | 1  | 1 | 0 | 1.29 |
| 2        | 84 | 15      | 2  | 1 | 0 | 1.22 |
| 3        | 57 | 38      | 4  | 2 | 1 | 1.55 |
| 4        | 69 | 23      | 8  | 2 | 0 | 1.44 |
| 5        | 69 | 26      | 4  | 2 | 1 | 1.43 |
| 6        | 75 | 19      | 4  | 4 | 0 | 1.38 |
| 7        | 58 | 33      | 9  | 1 | 1 | 1.57 |
| 8        | 41 | 31      | 18 | 8 | 4 | 2.05 |
| 9        | 55 | 36      | 10 | 1 | 0 | 1.58 |
| 10       | 42 |         |    |   |   | 1.84 |

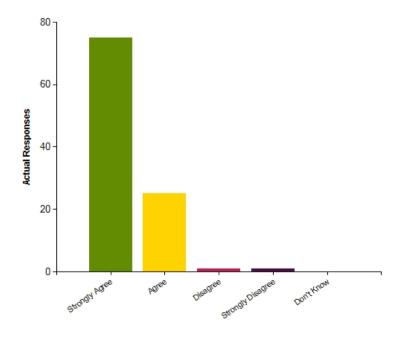


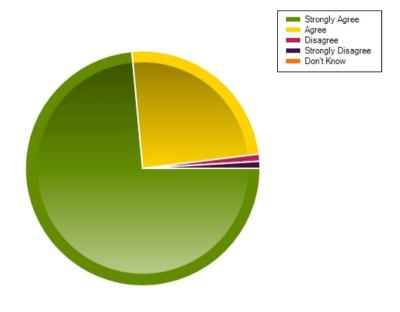
## Questions

Question: My child enjoys reading

|                     | Strongly Agree | Agree | Disagree | Strongly Disagree | Don't Know |
|---------------------|----------------|-------|----------|-------------------|------------|
| No. Of Responses    | 75             | 25    | 1        | 1                 | 0          |
| Response Percentage | 73.53          | 24.51 | 0.98     | 0.98              | 0          |

| Average Response      | 1.29           |  |
|-----------------------|----------------|--|
| Most Popular Response | Strongly Agree |  |

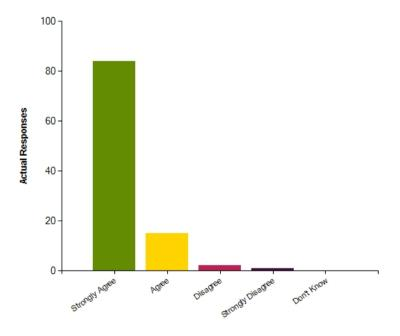


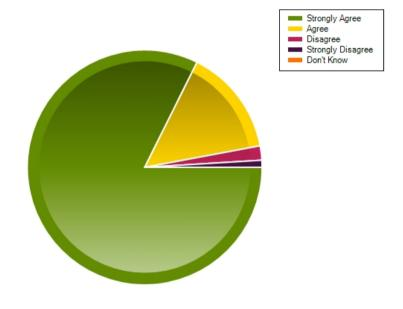


### Question: My child reads at home

|                     | Strongly Agree | Agree | Disagree | Strongly Disagree | Don't Know |
|---------------------|----------------|-------|----------|-------------------|------------|
| No. Of Responses    | 84             | 15    | 2        | 1                 | 0          |
| Response Percentage | 82.35          | 14.71 | 1.96     | 0.98              | 0          |

| Average Response      | 1.22           |  |
|-----------------------|----------------|--|
| Most Popular Response | Strongly Agree |  |

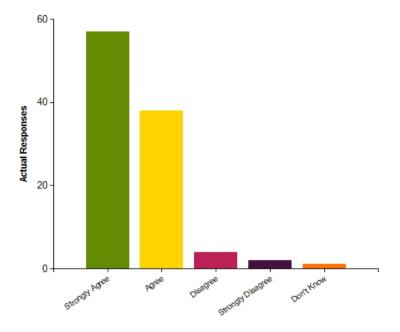


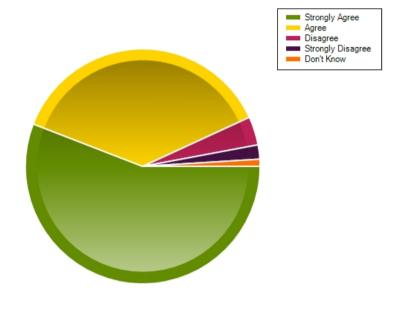


### Question: The School has an impact on the amount that my child reads at home

|                     | Strongly Agree | Agree | Disagree | Strongly Disagree | Don't Know |
|---------------------|----------------|-------|----------|-------------------|------------|
| No. Of Responses    | 57             | 38    | 4        | 2                 | 1          |
| Response Percentage | 55.88          | 37.25 | 3.92     | 1.96              | 0.98       |

| Average Response      | 1.55           |  |  |
|-----------------------|----------------|--|--|
| Most Popular Response | Strongly Agree |  |  |

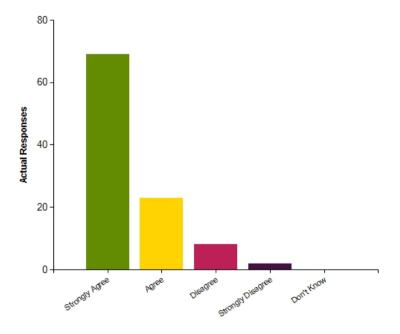


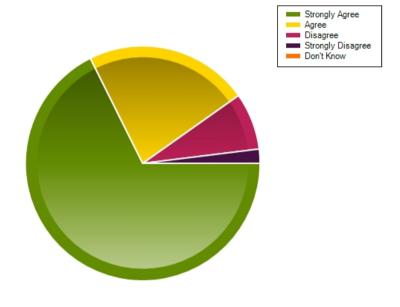


### Question: My child reads to him/herself at home

|                     | Strongly Agree | Agree | Disagree | Strongly Disagree | Don't Know |
|---------------------|----------------|-------|----------|-------------------|------------|
| No. Of Responses    | 69             | 23    | 8        | 2                 | 0          |
| Response Percentage | 67.65          | 22.55 | 7.84     | 1.96              | 0          |

| Average Response      | 1.44           |  |  |
|-----------------------|----------------|--|--|
| Most Popular Response | Strongly Agree |  |  |

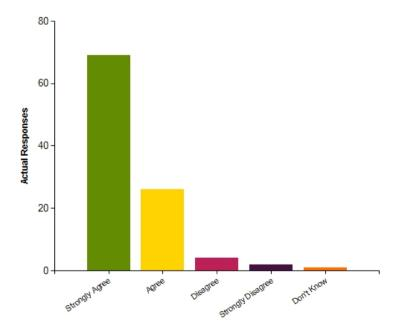


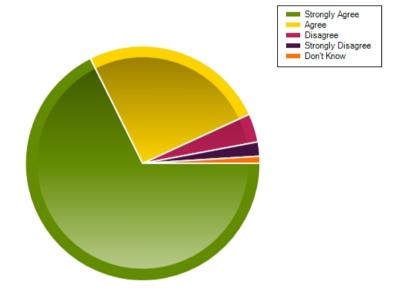


### Question: My child reads to someone else at home

|                     | Strongly Agree | Agree | Disagree | Strongly Disagree | Don't Know |
|---------------------|----------------|-------|----------|-------------------|------------|
| No. Of Responses    | 69             | 26    | 4        | 2                 | 1          |
| Response Percentage | 67.65          | 25.49 | 3.92     | 1.96              | 0.98       |

| Average Response      | 1.43           |  |
|-----------------------|----------------|--|
| Most Popular Response | Strongly Agree |  |

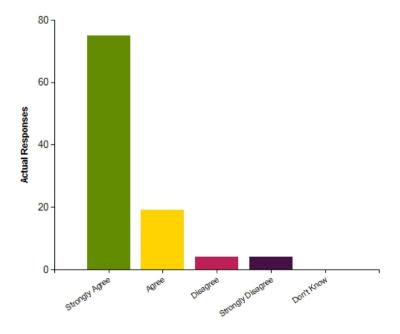


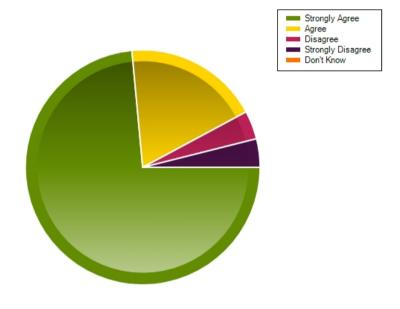


### Question: My child brings a reading book/s home from school regularly

|                     | Strongly Agree | Agree | Disagree | Strongly Disagree | Don't Know |
|---------------------|----------------|-------|----------|-------------------|------------|
| No. Of Responses    | 75             | 19    | 4        | 4                 | 0          |
| Response Percentage | 73.53          | 18.63 | 3.92     | 3.92              | 0          |

| Average Response      | 1.38           |  |  |
|-----------------------|----------------|--|--|
| Most Popular Response | Strongly Agree |  |  |

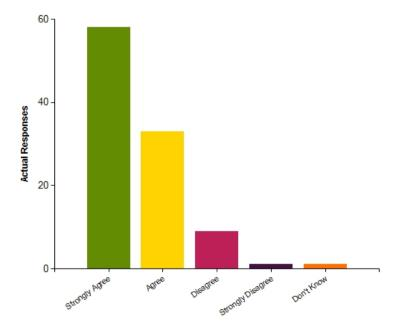


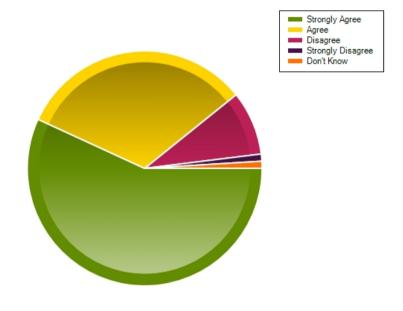


### Question: My child reads their school reading book because they want to

|                     | Strongly Agree | Agree | Disagree | Strongly Disagree | Don't Know |
|---------------------|----------------|-------|----------|-------------------|------------|
| No. Of Responses    | 58             | 33    | 9        | 1                 | 1          |
| Response Percentage | 56.86          | 32.35 | 8.82     | 0.98              | 0.98       |

| Average Response      | 1.57           |  |
|-----------------------|----------------|--|
| Most Popular Response | Strongly Agree |  |

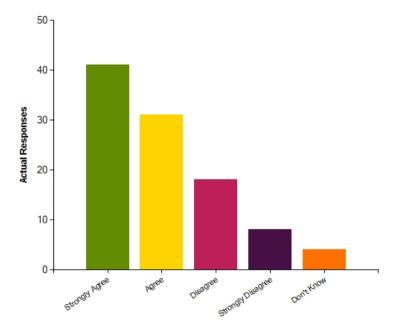


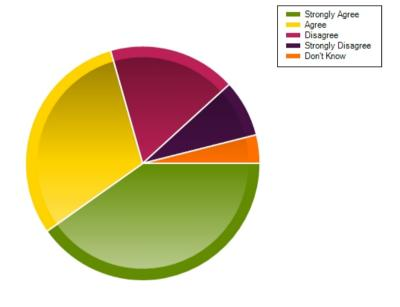


### Question: I know which reading books are available to my child in school

|                     | Strongly Agree | Agree | Disagree | Strongly Disagree | Don't Know |
|---------------------|----------------|-------|----------|-------------------|------------|
| No. Of Responses    | 41             | 31    | 18       | 8                 | 4          |
| Response Percentage | 40.2           | 30.39 | 17.65    | 7.84              | 3.92       |

| Average Response      | 2.05           |  |
|-----------------------|----------------|--|
| Most Popular Response | Strongly Agree |  |

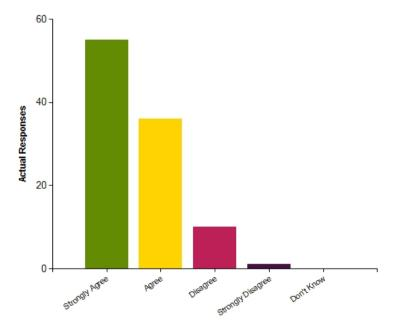


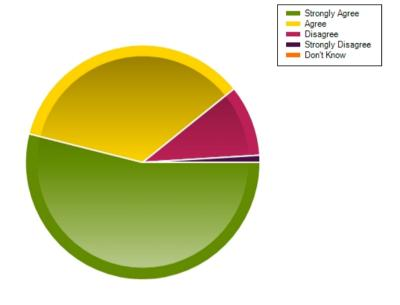


### Question: I am kept informed of my child's reading progress at school

|                     | Strongly Agree | Agree | Disagree | Strongly Disagree | Don't Know |
|---------------------|----------------|-------|----------|-------------------|------------|
| No. Of Responses    | 55             | 36    | 10       | 1                 | 0          |
| Response Percentage | 53.92          | 35.29 | 9.8      | 0.98              | 0          |

| Average Response      | 1.58           |  |
|-----------------------|----------------|--|
| Most Popular Response | Strongly Agree |  |





### Question: I am aware of the types of reading matter which a child should cover at different ages

|                     | Strongly Agree | Agree | Disagree | Strongly Disagree | Don't Know |
|---------------------|----------------|-------|----------|-------------------|------------|
| No. Of Responses    | 42             | 42    | 13       | 2                 | 3          |
| Response Percentage | 41.18          | 41.18 | 12.75    | 1.96              | 2.94       |

| Average Response      | 1.84  |  |
|-----------------------|-------|--|
| Most Popular Response | Agree |  |

